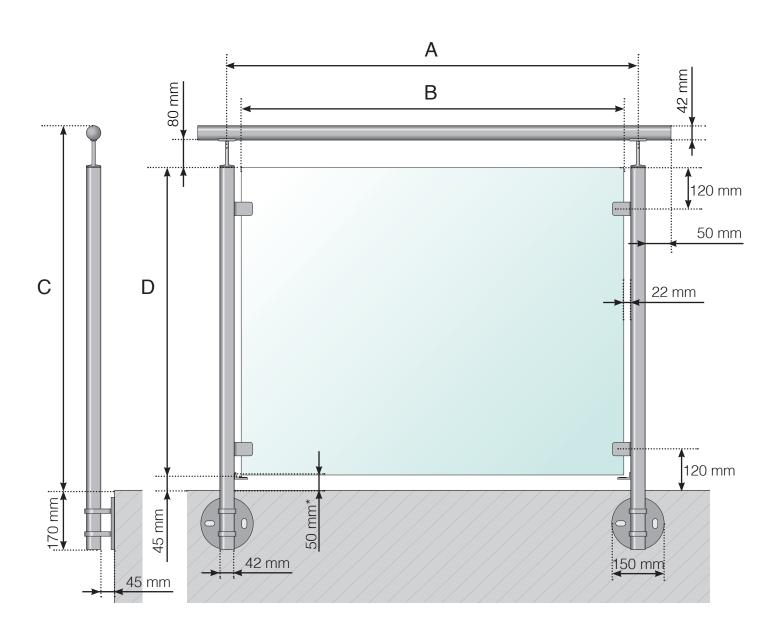
STAINLESS STEEL RAILING MOUNTED ON THE OUTSIDE WITH A CROSS-

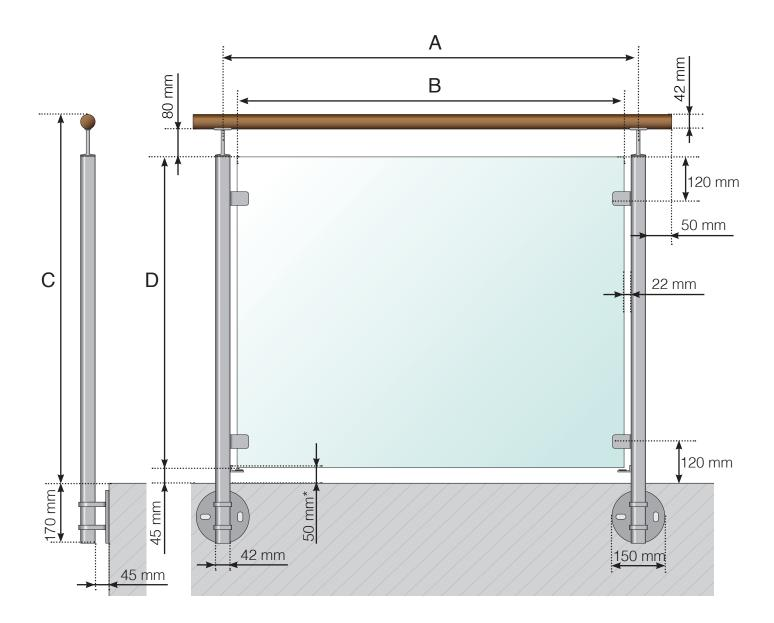
BAR



- A The c/c dimensions of the posts depend on the length of the sides and number of sections
- B The width of the glass depends on the length of the sides and the number of sections
- C The total height of the railing from the floor surface
- D Glass height
- * Optional fall protection



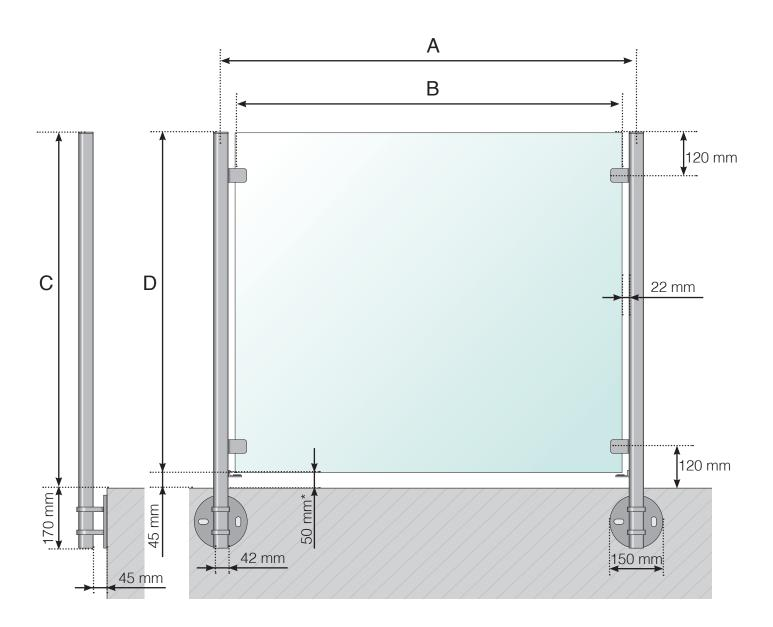
STAINLESS STEEL RAILING MOUNTED ON THE OUTSIDE WITH A WOO-DEN CROSSBAR



- A The c/c dimensions of the posts depend on the length of the sides and number of sections
- B The width of the glass depends on the length of the sides and the number of sections
- C The total height of the railing from the floor surface
- D Glass height
- * Optional fall protection



STAINLESS STEEL RAILING MOUNTED ON THE OUTSIDE

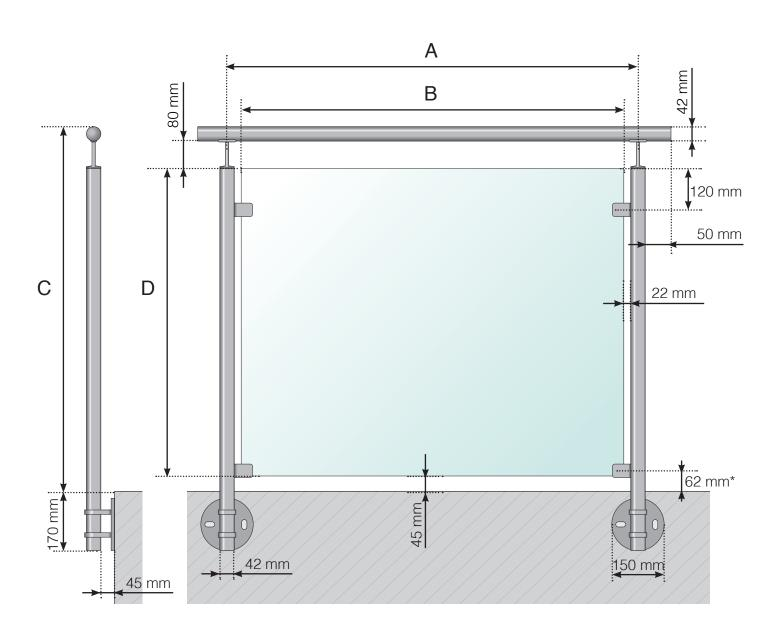


- A The c/c dimensions of the posts depend on the length of the sides and number of sections
- B The width of the glass depends on the length of the sides and the number of sections
- C The total height of the railing from the floor surface
- D Glass height
- * Optional fall protection



STAINLESS STEEL RAILING MOUNTED ON THE OUTSIDE WITH A CROSS-

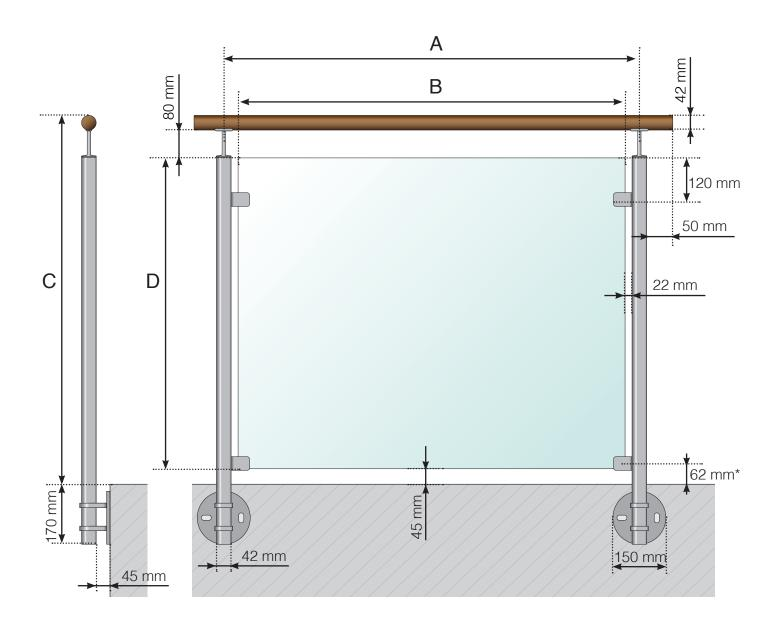
BAR



- A The c/c dimensions of the posts depend on the length of the sides and number of sections
- B The width of the glass depends on the length of the sides and the number of sections
- $\ensuremath{\mathsf{C}}$ The total height of the railing from the floor surface
- D Glass height
- * Clamp with glass protection is an optional add-on



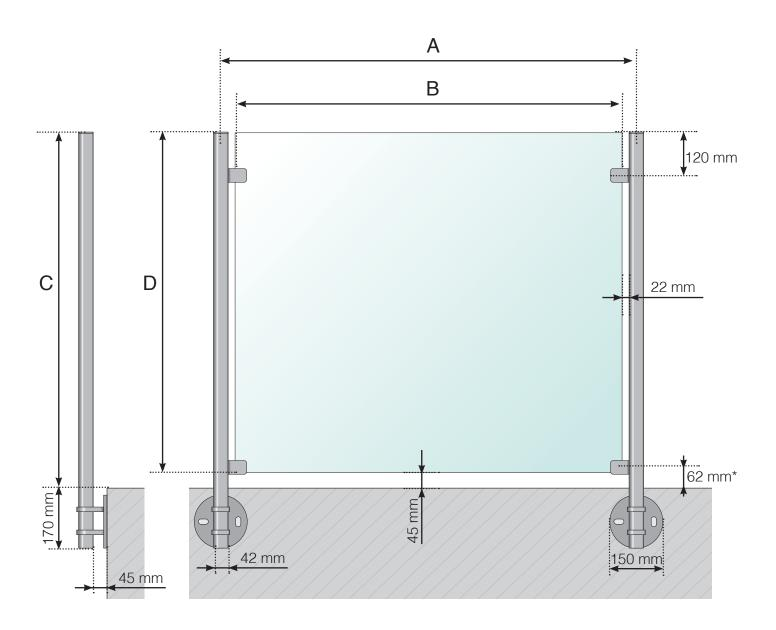
STAINLESS STEEL RAILING MOUNTED ON THE OUTSIDE WITH A WOO-DEN CROSSBAR



- A The c/c dimensions of the posts depend on the length of the sides and number of sections
- B The width of the glass depends on the length of the sides and the number of sections
- $\ensuremath{\mathsf{C}}$ The total height of the railing from the floor surface
- D Glass height
- * Clamp with glass protection is an optional add-on



STAINLESS STEEL RAILING MOUNTED ON THE OUTSIDE



- A The c/c dimensions of the posts depend on the length of the sides and number of sections
- B The width of the glass depends on the length of the sides and the number of sections
- $\ensuremath{\mathsf{C}}$ The total height of the railing from the floor surface
- D Glass height
- * Clamp with glass protection is an optional add-on

